

A place that lets you be you. That says everything about you. That feels good, feels right. Where life can be beautifully imperfect. And you love every moment of it.

YOUR KIND OF PURC

HIGH HILL VIEW DEVELOPMENT PLAN



Wain Homes Policy is continuous product and specification development. Plans and images are shown for illustrative purposes only and the final layout and development may vary from that shown. Every effort has been made to ensure the accuracy of the information provided in this leaflet at the date of publication but it may be subject to change without notice. Please consult with our Sales Executive to obtain the current specification. You should take appropriate steps to verify any information upon which you wish to rely. These particulars are intended for guidance only and their accuracy is not guaranteed. They do not constitute a contract, part of a contract or warranty. (November 2023)



HIGH HILL VIEW SPECIFICATION

HATHERLEIGH | HAVERSHAM | HAVERSHAM BAY | NEWTON | PRIESTLEY | SHAKESPEARE | WINCHESTER | WORDSWORTH

KITCHENS

- Luxury Fitted Kitchens from our Standard Range with Soft Close Mechanisms in a Choice of Finishes**
- Laminated Worktops to Kitchen and Utility with Matching Upstands in a Choice of Finishes
- 1 1/2 Bowl Inset Stainless Steel Sink & Tap to the Kitchen
- Single Bowl Stainless Steel Sink & Standard Tap to the Utility (where applicable)
- Stainless Steel AEG Double Oven, AEG 5 Ring Gas Hob with Silver Glass Splashback and Extractor Hood
- Integrated Zanussi Fridge Freezer
- Integrated Zanussi Dishwasher
- Chrome Sockets and Switches to Kitchen and Adjoining Open Plan Areas
- Chrome Downlights to Kitchen Area (not to Adjoining Open Plan Areas)
- Under Wall Cupboard Lighting

BATHROOMS

- Roca Gap Sanitaryware in White with Semi Pedestals and Back To Wall WCs with Soft Close Seats
- Methven Tasman Brassware
- Methven Kiri Cool to Touch Thermostatic Shower with Aio Handset
- Bathrooms and En-Suites to be Half Tiled with a Choice of Porcelanosa Wall Tiles
- Shower Enclosures to be Fully Tiled with a Choice of Porcelanosa Wall Tiles
- 📕 Roca Gap Bath
- Chrome Heated Towel Rail to Bathroom and En-Suites
- Chrome Downlights to Bathrooms and En-Suites

BEDROOMS

- Television Aerial Point to Master Bedroom
- Telephone Point to Master Bedroom
- Cat 5 Data Point to Master Bedroom+
- USB Sockets to All Bedrooms

HEATING SYSTEM

- Gas Central Heating with High Efficiency Boiler and Panel Radiators
- Honeywell T6 Smart Thermostat

OTHER INTERNAL FEATURES

- All Ceilings to be Skim Finished and Painted White
- All Walls to be Skim Finished and Painted Soft Cream
- All Woodwork to be Finished in White Gloss
- Staircase, including Newel Posts and Spindles to be Finished in White Gloss
- All Handrails and Newel Caps to be Finished in Oak
- Vertical 5 Panel Internal Doors to be Finished in White Gloss with Chrome Effect Door Furniture
- Ultrafast Hard Wired Fibre Broadband* •
- Media Plate to Lounge and Family Room (where applicable)
- Television Aerial Point to Lounge
- Cat 5 Data Point to Lounge+
- White Sockets and Switches Throughout (excluding Kitchen & Adjoining Open Plan Areas)
- Telephone Point to Lounge
- USB Sockets to Lounge, Kitchen and Study (where applicable)
- Hard Wired Smoke Detectors with Battery Backup
- Risco Smart Wireless Alarm System[^]

EXTERNAL FEATURES

- Black PVCu Windows and Rear/Side/French Doors
- Black PVCu Fascias and Soffits
- Black Rainwater Goods
- Pebble Composite Front Door
- External Lights to Front and Rear
- 32 AMP / 7.3kW Car Charging Point
- Power and Lighting to all Garages
- Black Garage Doors where applicable
- Gardens Landscaped to Front
- Gardens to Rear Rotavated
- External Tap
- 1.8m Close Boarded Divisional Fencing to Rear Garden A

WARRANTIES

- 10 Year NHBC Buildmark Warranty
- 2 Year Wain Homes Warranty

** Upgraded Kitchen Choices available *Ultrafast Fibre is the latest in broadband technology that sees your broadband speeds faster than ever before - the next generation of internet, as fibre optic technology evolves, you'll already have everything you need in your property to get the benefits. ◆ Please note these services may not be fully active at completion stage until the relevant works have been completed by the service provider. The buyer is responsible for ordering their own phoneline and Internet connection. + allowing your smart TV or Console direct connectivity to Ultrafast Broadband. ^Smart features subject to subscription. ▲ Unless stipulated otherwise on the working drawings.

Wain Homes Policy is continuous product and specification development. Images shown are for illustrative purposes only. Every effort has been made to ensure the accuracy of the information provided in this leaflet at the date of publication but it may be subject to change without notice. Specification choices are subject to build stage. Please consult with our Sales Executive to obtain the current specification or the specification of any particular plot. You should take appropriate steps to verify any information upon which you wish to rely. These particulars are intended for guidance only and their accuracy is not guaranteed. They do not constitute a contract, part of a contract or warranty. (July 2023)



HIGH HILL VIEW SPECIFICATION

BRAHMS | BRUNSWICK | DALTON | JENNER | OAKMERE | SHACKLETON | TREVITHICK | WREN | WRENBURY

KITCHENS

- Luxury Fitted Kitchens from our Standard Range with Soft Close Mechanisms in a Choice of Finishes**
- Laminated Worktops to Kitchen with Matching Upstands in a Choice of Finishes
- 1¹/₂ Bowl Inset Stainless Steel Sink & Tap to the Kitchen
- Stainless Steel Zanussi Single Oven, Zanussi 4 Ring Gas Hob with Silver Glass Splashback and Extractor Hood
- Integrated Zanussi Fridge Freezer (4 bedroom homes only)Chrome Sockets and Switches to Kitchen and Adjoining
- Open Plan Areas
- Electric/Ceramic Hob to Oakmere properties

BATHROOMS

- Roca Debba Sanitaryware in White with Full Pedestals and Back To Wall WCs with Soft Close Seats
- Methven Insignia Brassware
- Methven Kiri Cool to Touch Thermostatic Shower with Handset
- Bathrooms and En-Suites to be Half Tiled with a Choice of Porcelanosa Wall Tiles
- Shower Enclosures to be Fully Tiled with a Choice of Porcelanosa Wall Tiles
- Roca Seville Bath
- Shower and Screen to be Fitted over the Bath with Additional Tiling
- Chrome Heated Towel Rail to Bathroom and En-Suites
- Chrome Downlights to all Bathrooms and En-Suites

BEDROOMS

- Television Aerial Point to Master Bedroom
- Telephone Point to Master Bedroom
- Cat 5 Data Point to Master Bedroom+
- USB Sockets to All Bedrooms

HEATING SYSTEM

- Gas Central Heating with High Efficiency Boiler and Panel Radiators
- Honeywell T3 Thermostat

OTHER INTERNAL FEATURES

- All Ceilings to be Skim Finished and Painted White
- All Walls to be Skim Finished and Painted Soft Cream
- All Woodwork to be Finished in White Gloss
- Staircase, including Newel Posts and Spindles to be Finished in White Gloss
- All Handrails and Newel Caps to be Finished in Oak
- Vertical 5 Panel Internal Doors to be Finished in White Gloss with Chrome Effect Door Furniture
- Ultrafast Hard Wired Fibre Broadband* •
- Cat 5 Data Point to Lounge+
- White Sockets and Switches Throughout (excluding Kitchen & Adjoining Open Plan Areas)
- Television Aerial Point to Lounge
- Telephone Point to Lounge
- USB Sockets to Lounge and Kitchen
- Hard Wired Smoke Detectors with Battery Backup

EXTERNAL FEATURES

- Black PVCu Windows and Rear/Side/French Doors
- Black PVCu Fascias and Soffits
- Black Rainwater Goods
- Pebble Composite Front Door
- External Lights to Front and Rear
- 32 AMP / 7.3kW Car Charging Point
- Power and Lighting to all Garages
- Black Garage Doors where applicable
- Gardens Landscaped to Front
- Gardens to Rear Rotavated
- External Tap (not included on Oakmere properties)
- 1.8m Close Boarded Divisional Fencing to Rear Garden A

WARRANTIES

- 10 Year NHBC Buildmark Warranty
- 2 Year Wain Homes Warranty

** Upgraded Kitchen Choices available *Ultrafast Fibre is the latest in broadband technology that sees your broadband speeds faster than ever before – the next generation of internet, as fibre optic technology evolves, you'll already have everything you need in your property to get the benefits. ◆ Please note these services may not be fully active at completion stage until the relevant works have been completed by the service provider. The buyer is responsible for ordering their own phoneline and Internet connection. + allowing your smart TV or Console direct connectivity to Ultrafast Broadband. ▲ Unless stipulated otherwise on the working drawings.

Wain Homes Policy is continuous product and specification development. Images shown are for illustrative purposes only. Every effort has been made to ensure the accuracy of the information provided in this leaflet at the date of publication but it may be subject to change without notice. Specification choices are subject to build stage. Please consult with our Sales Executive to obtain the current specification or the specification of any particular plot. You should take appropriate steps to verify any information upon which you wish to rely. These particulars are intended for guidance only and their accuracy is not guaranteed. They do not constitute a contract, part of a contract or warranty. (August 2023)

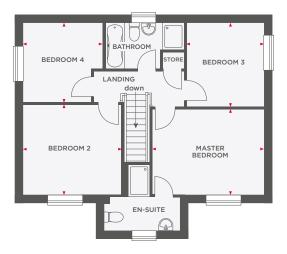




THE HATHERLEIGH

4 BEDROOM DETACHED HOME WITH GARAGE





Lounge	3605 x 6423	11'9" x 21'0"
Kitchen/Dining Room/		
Utility	5256 x 6423	17'2" x 21'0"

Master Bedroom	4183 x 3204	13'8" x 10'6"
Bedroom 2	3663 x 3377	12'0" × 11'0"
Bedroom 3	2898 x 3127	9'6" x 10'3"
Bedroom 4	2959 x 2955	9'8" x 9'8"

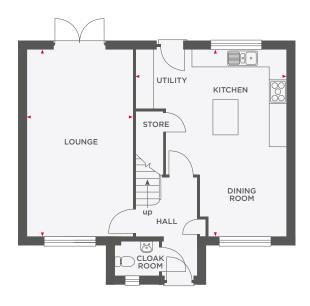






THE HAVERSHAM

4 BEDROOM DETACHED HOME WITH GARAGE



BEDROOM 4 BEDROOM 3 LANDING down	
BEDROOM 2 MASTER BEDROOM	

Lounge Kitchen/Utility/	3605 x 6423	11'9" x 21'0"	
Dining Room	5256 x 6423	17'2" × 21'0"	

Master Bedroom	4183 x 3204	13'8" x 10'6"
Bedroom 2	3663 x 3377	12'0" x 11'0"
Bedroom 3	2898 x 3127	9'6" x 10'3"
Bedroom 4	2958 x 2955	9'8" x 9'8"







THE HAVERSHAM BAY

4 BEDROOM DETACHED HOME WITH GARAGE



-	BEDROOM 4 BEDROOM 2	LANDING down Composition down Composition	BEDROOM 3 MASTER BEDROOM

Lounge	3605 x 6423	11'9" x 21'0"
Kitchen/Utility/ Dining Room	5256 x 6423	17'2" × 21'0"

Master Bedroom	4183 x 3204	13'8" × 10'6"
Bedroom 2	3663 x 3377	12'0" × 11'0"
Bedroom 3	2898 x 3127	9'6" × 10'3"
Bedroom 4	2958 x 2955	9'8" x 9'8"

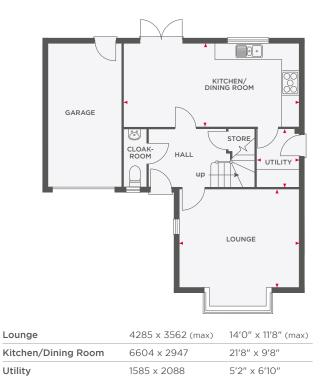






THE NEWTON

4 BEDROOM DETACHED HOME WITH INTEGRAL GARAGE





Master Bedroom	4285 x 3619	14'0" × 11'10"
Bedroom 2	3215 x 2955	10'6" x 9'8"
Bedroom 3	3005 x 2989	9'10" × 9'9"
Bedroom 4	3710 x 2138	12'2" x 7'0"







THE PRIESTLEY

4 BEDROOM DETACHED HOME WITH DOUBLE GARAGE



Lounge	3500 x 6310	11′5″ x 20′8″
Kitchen	3835 x 3307	12'6" × 10'10"
Dining Room	3898 x 3263	12'9" × 10'8"
Utility	2270 x 1676	7′5″ x 5′5″
Study	2628 x 2898	8'7" × 9'6"



Master Bedroom	3835 x 3698	12'6" × 12'1"
Bedroom 2	3321 (max) x 3557 (max)	10'10" (max) x 11'8" (max)
Bedroom 3	3079 (max) x 2896 (max)	10'1" (max) x 9'6" (max)
Bedroom 4	3541 (max) x 3027 (max)	11'7" (max) x 9'11" (max)

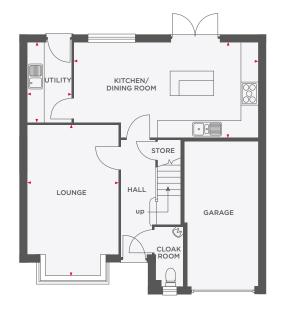






THE SHAKESPEARE

4 BEDROOM DETACHED HOME WITH INTEGRAL GARAGE



Lounge	3321 x 5459 (max)	10'10" x 17'10" (max)
Kitchen/Dining Room	6745 x 3507 (max)	22'1" x 11'6" (max)
Utility	1714 x 2951	5'7" × 9'8"



Master Bedroom	3376 x 4136	11′0″ × 13′6″
Bedroom 2	3387 x 3573	11'1" × 11'8"
Bedroom 3	2821 x 3544	9'3" x 11'7"
Bedroom 4	3001 x 3557	9'10" x 11'8"



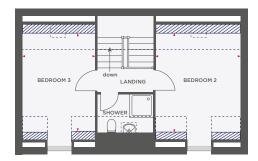




THE WINCHESTER

4 BEDROOM DETACHED HOME WITH GARAGE







Limited Use Area

------ Reduced head height below 1.5m

Lounge	3390 x 5070	11'1" × 16'7"
Kitchen/Family Room	2800 x 5070	9'2" x 16'7"
Master Bedroom	3450 x 5070	11'3" x 16'7"
Bedroom 4	2800 x 3285	9'2" x 10'9"
Bedroom 2	3450 x 3971	11′3″ x 13′0″
Bedroom 3	2800 x 3971	9'2" x 13'0"



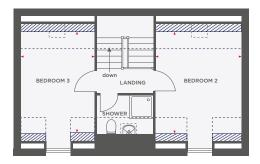


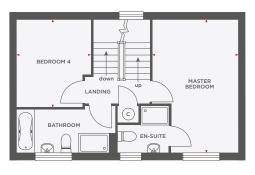


THE WORDSWORTH

4 BEDROOM DETACHED HOME WITH GARAGE







Limited Use Area

Reduced head height below 1.5m

Lounge	3390 x 5070	11'1" × 16'7"
Kitchen/Dining Room	2800 x 5070	9'2" x 16'7"
Master Bedroom	3450 x 5070	11'3" x 16'7"
Bedroom 4	2800 x 3285	9'2" × 10'9"
Bedroom 2	3450 x 3971	11'3" × 13'0"
Bedroom 3	2800 x 3971	9'2" x 13'0"

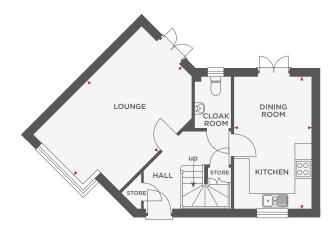


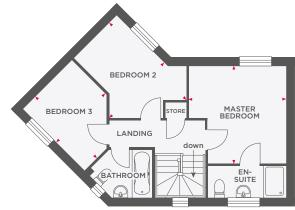




THE DALTON

3 BEDROOM HOME WITH PARKING





Lounge	5738 x 3500	18'9" x 11'5"	Master Bedroom	3672 x 3612	12'0" x 11'10"
Kitchen/Dining Room	4960 x 2850	16'3" × 9'4"	Bedroom 2	4095 x 2931	13′5″ × 9′7″
			Bedroom 3	3259 x 2595	10'8" x 8'6"

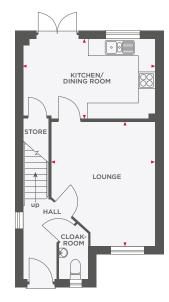






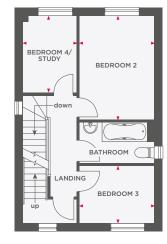
THE JENNER

3 BEDROOM HOME WITH PARKING



3876 x 4605 (max)

4848 x 2968 (max)





Limited Use Area

Reduced head height below 1.5m

Bedroom 2	2760 x 3833	9′0″ x 12′6″
Bedroom 3	2760 x 2101	9′0″ × 6′10″
Bedroom 4/Study	2000 x 2843	6'6" × 9'3"
Master Bedroom	3833 x 6353 (max)	12'6" x 20'10" (max)



Lounge

Kitchen/Dining Room

Wain Homes abides by the New Homes Guality Code, an independent industry code introduced to champion quality new homes and better consumer outcomes. Dimensions shown are internal finished dimensions which may vary as each home is built individually and the precise internal finishes may not always be the same. Please be aware that window and door positions could vary due to plot orientation. It is essential to view the working drawings with our Sales Executive for plot specific detail. Enquire for further information. Wain Homes Policy is continuous product and specification development. Every effort has been made to ensure the accuracy of the information provided in this leafter at the date of publication but it may be subject to change without notice. Please consult with our Sales Executive to obtain the current specification. You should take appropriate steps to verify any information upon which you wish to rely. The sizes indicated are not intended to be used for carpet sizes, appliance spaces or items of furniture. Elevational treatments may vary to those shown. These particulars are intended for guidance only and their accuracy is not guaranteed. They do not constitute a contract, part of a contract or warranty. (September 2023)

12'8" x 15'1" (max)

15'10" x 9'8" (max)

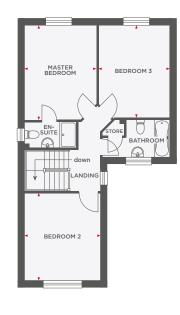




THE SHACKLETON

3 BEDROOM HOME WITH INTEGRAL GARAGE





Lounge	4723 x 3404 (max)	15'5" x 11'2" (max)	Master Bedroom	3246 x 4262 (max)	10'7" x 13'11" (max)
Kitchen/Family/			Bedroom 2	3943 x 3404	12'11" × 11'2"
Dining Room	4275 x 3404	14'0" x 11'2"	Bedroom 3	3221 x 4224 (max)	10'6" x 13'10" (max)

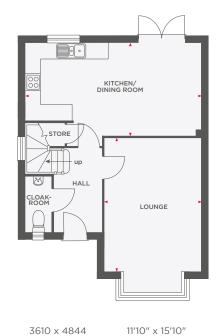






THE WREN

3 BEDROOM DETACHED HOME WITH GARAGE



6535 x 3453 (max) 21'5" x 11'3" (max)

BEDROOM 2	BEDROOM 3
,	
down	BATHROOM
BEDROOM 4/	
	MASTER BEDROOM
- L	

Master Bedroom	3602 x 3378	11′9″ × 11′0″
Bedroom 2	2953 x 2836	9'8" x 9'3"
Bedroom 3	3491 x 2091	11′5″ x 6′10″
Bedroom 4/Study	2841 x 2094	9'3" x 6'10"



Lounge

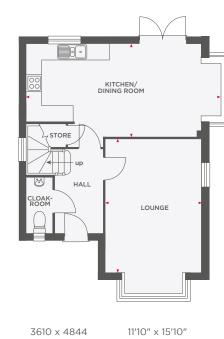
Kitchen/Dining Room





THE WRENBURY

3 BEDROOM DETACHED HOME WITH GARAGE



7322 x 3453 (max)

BEDROOM 2	BEDROOM 3
BEDROOM 4/	A MASTER BEDROOM

Master Bedroom	3602 x 3374	11′9″ × 11′0″
Bedroom 2	2953 x 2836	9'8" x 9'3"
Bedroom 3	3491 x 2091	11′5″ x 6′10″
Bedroom 4/Study	2841 x 2094	9'3" x 6'10"



Lounge

Kitchen/Dining Room

Wain Homes abides by the New Homes Quality Code, an independent industry code introduced to champion quality new homes and better consumer outcomes. Dimensions shown are internal finished dimensions which may vary as each home is built individually and the precise internal finishes may not always be the same. Please be aware that window and door positions could vary due to plot orientation. It is essential to view the working drawings with our Sales Executive for plot specific detail. Enquire for further information. Wain Homes Policy is continuous product and specification development. Every effort has been made to ensure the accuracy of the information provided in this leaftet at the date of publication but it may be subject to change without notice. Please consult with our Sales Executive to obtain the current specification. You should take appropriate steps to verify any information upon which you wish to rely. The sizes indicated are not intended to be used for carpet sizes, appliance spaces or items of furniture. Elevational treatments may vary to those shown. These particulars are intended for guidance only and their accuracy is not guaranteed. They do not constitute a contract, part of a contract or warranty. (September 2023)

24'0" x 11'3" (max)





THE BRAHMS

2 BEDROOM HOME WITH PARKING





Lounge	3871 x 3889 (max)	12'8" x 12'8" (max)	Master Bedroom	4892 x 3500 (max)	16'1" x 11'5" (max)
Kitchen/Dining Room	3232 x 4245 (max)	10'6" x 13'10" (max)	Bedroom 2	2657 x 4634	8'7" x 15'2"

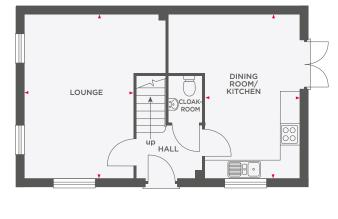






THE BRUNSWICK

2 BEDROOM HOME WITH PARKING



- Reduced head height below 1.5m

Limited Use Area

Lounge	3314 x 4960 (max)	10'10" x 16'3" (max)
Kitchen/Dining Room	2838 x 4960 (max)	9'3" x 16'3" (max)

Master Bedroom	3314 x 3420	10'10" x 11'2"
Bedroom 2	2877 x 2586	9′5″ x 8′5″
Bedroom 3/Study	3031 x 2286	9'11" x 7'6"



Wain Homes abides by the New Homes Quality Code, an independent industry code introduced to champion quality new homes and better consumer outcomes. Dimensions shown are internal finished dimensions which may vary as each home is built individually and the precise internal finishes may not always be the same. Please be aware that window and door positions could vary due to plot orientation. It is essential to view the working drawings with our Sales Executive for plot specific detail. Enquire for further information. Wain Homes Policy is continuous product and specification development. Every effort has been made to ensure the accuracy of the information provided in this leaflet at the date of publication but it may be subject to change without notice. Please consult with our Sales Executive to obtain the current specification. You should take appropriate steps to verify any information upon which you wish to rely. The sizes indicated are not intended to be used for carpet sizes, appliance spaces or items of furniture. Elevational treatments may vary to those shown. These particulars are intended for guidance only and their accuracy is not guaranteed. They do not constitute a contract, part of a contract or warranty. (September 2023)

_





THE OAKMERE

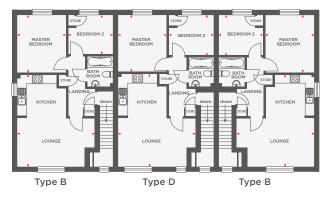
2 BEDROOM APARTMENT WITH PARKING



Type C

Type A

Type A



GROUND FLOOR

Туре А		
Lounge/Kitchen	5093 x 4435 (max)	16'8" x 14'6" (max)
Master Bedroom	3240 x 3816	10'7" x 12'6"
Bedroom 2	2960 x 2645	9'8" x 8'8"
Туре С		
Lounge/Kitchen	6173 x 5100 (max)	20'3" x 16'8" (max)
Lounge/Kitchen Master Bedroom	6173 x 5100 (max) 3260 x 3758	20'3" x 16'8" (max) 10'8" x 12'3"

FIRST FLOOR

Туре В		
Lounge/Kitchen	5093 x 6090 (max)	16'8" x 19'11" (max)
Master Bedroom	3231 x 3820	10'7" x 12'6"
Bedroom 2	2951 x 2645	9'8" x 8'8"
Type D		
Lounge/Kitchen	6173 x 5100 (max)	20'3" x 16'8" (max)
Master Bedroom	3251 x 3758	10'7" x 12'3"
Bedroom 2	2947 x 2645	9'8" x 8'8"



Wain Homes abides by the New Homes Quality Code, an independent industry code introduced to champion quality new nd better ne same. Please be av ally and the precise internal finishes may and door positions could plot orie specific detail subject to change v e accuracy of the informatio n provided in this le aflet at the date of publication but i ase consult with our Sales E ecutive to obtain the current specification. ropriate steps to You shou ou wish to rely. The sizes indicated are not intended to be us applia of furniture. Eleva of furniture. Elevational treatments may vary to those shown. These particulars are intended for guidance is not guaranteed. They do not constitute a contract, part of a contract or warranty. (September 2023)

